

Excel Import	IPR	Continuing E	Education Program				
Faculty Summary	Contin	uing Educ	-			ess than 6 days	duration
Faculty Details	Contin	uing Educat	tion Program —	eld in last 3	years		
IPR/Research Funding	Financ	cial Year		Select			
	Name	of program		Enter Pr	ogramme Name		
Students	No. of	participants	to whom certific	ate issued	Enter Nu	umbers Only	÷
Facilities	No. of	days [Not le	ess than 6 days]		Enter Numbers Only 👘		
Physical Facilities							
,	ţ						
Upload	1				Save		
		Save & Next	S	kip & Next	Save		
Upload		Save & Next	Financial Year	kip & Next Program 1		No. of Participants	No. of Days
Upload	Edit	Save & Next Delete	Financial			No. of	
Upload			Financial Year	Program 1	Name	No. of Participants	Days

2013-14

2012-13

2014-15

2013-14

2012-13

N.S.S.

N.S.S.

N.C.C.Training

N.C.C.Training

N.C.C.Training

Edit

Edit

Edit

Edit

Edit

Delete

Delete

Delete

Delete

Delete

Copyright © 2015, National Institutional Ranking Framework (NIRF), 2015 MHRD. All rights reserved.

Supported Browsers

7

7

10

10

10

350

350

145

18

5

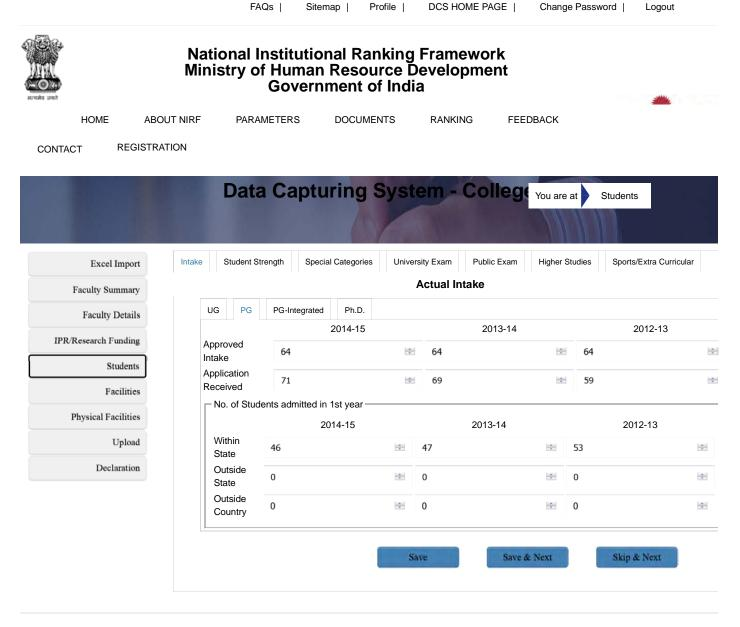
FAQs | Sitemap | Profile | DCS HOME PAGE | Change Password | Logout

			National I Ministry o	nstitutiona f Human Ro Governme	esource D	evelopme	rk ent		ni	f
HOME	AB	OUT NIRF	PARAMETER	S DOCUMEI	NTS RANK	ING FEE	DBACK CO	ONTACT RE	GISTRATION	
			Dat	ta Captur	ring Syst	tem - Co	ollege	You are at	FacultyDetails	
					(SY)					
Excel Import				Facu	ity Details [For	the past 3 aca	ademic years]			
Faculty Summary	Add F	aculty Detail	5	-						
Faculty Details	Name	of the Facul	ty	Enter Faculty Nan	hē					
(PR/Research Funding	Gende	er		Male Fem	ale					
	PAN			Enter PAN						
Students	Design	nation		Select						
Facilities	Date o	of Birth		Date of Birth (MM	M-DD:9779)					
Physical Facilities	Highe	st Qualification	on	Select						
Uplond	Year o	facquiring H	lighest Degree	Enter Year in YYY	Y format					
Declaration	Teach	no Experien	ce in No. of Years in I	elevant subject area						
	1.1.1.1.1.1	jular Capacit		Contractual Cap		- Industry/F	Research Organisa	ation	Experience	
	Eñ	ter Numbers	Only ne	Enter Numbers	Only	Enter N	mbers Only	Com	puted by system	10
	Yea	rs		Years		Years		Years		
	0			0		0		0		
	Mor	nths		Months		Months		Month	5	
	1.1			Date of Joming (M	MM-DD-YYYY)					
	Date o	of Joining the	Institute	Currently work [Yes/No]	ing with institution					
	Date o	of Leaving th	e Institute	Date of Leaving (	MMMHDD-YYYY)					
	Assoc	iation Type		Select						
	]			1						_
				Sine	Save	S. Nexi	Skip & Next			
			Name	DOB [DD-MM-YYYY]	PAN	Designation	Qualification	Joining Date [DD-MM-YYYY]	Leaving Date [DD-MM-YYYY]	Asso Type
	Edit	Delete	Dr. M. Arockia Mary	15-05-1957	AEAPA1637H	Associate Professor	PhD	23-07-1981	31-05-2015	Reg

		Name	[DD-MM-YYYY]	PAN	Designation	Qualification	[DD-MM-YYYY]	[DD-MM-YYYY]	Type
Edit	Delete	Dr. M. Arockia Mary	15-05-1957	AEAPA1637H	Associate Professor	PhD	23-07-1981	31-05-2015	Regular
Edit	Delete	Dr. E.M. Kolasticammal	30-09-1955	ADHPK2762R	Associate Professor	PhD	01-07-1987	30-08-2013	Regular
Edit	Delete	TMY.G. FRANCIS CATHERIN	25-07-1964	AAOPE2321B	Associate Professor	PhD	03-10-2006		Regular
Edit	Delete	SELVI. GOMEZ SOPHIA	30-09-1960	ADMPG1830D	Associate Professor	PhD	13-08-1990		Regular
Edit	Delete	SELVI. B. ANNAPOORANI	10-01-1958	APHPA2014G	Asstt. Professor	SLET	03-10-2007		Regular
Edit	Delete	TMY. A. MARY GRACE	28-06-1955	AFDPM6769C	Associate Professor	PhD	18-08-1980	30-06-2013	Regular
Edit	Delete	TMY. K. MEENATCHI	05-05-1956	AFKPM0251Q	Associate Professor	PhD	01-09-1980	31-05-2014	Regular
Edit	Delete	TMY. J.DELPHINE PREMA DHANASEELI	27-05-1962	AEVPD7891P	Associate Professor	PhD	25-06-1987		Regular
Edit	Delete	TMY. P. FLORAS MARY	25-04-1964	AABPF8537A	Associate Professor	PhD	24-07-1990		Regular
Edit	Delete	TMY. A. JASINTHA VILVEENA	05-03-1968	ACZPJ4584F	Associate Professor	PhD	22-06-1998		Regular

Copyright © 2015, National Institutional Ranking Framework (NIRF), 2015 MHRD. All rights reserved.

Supported Browsers 😂 🌒 🏾 🕹



Copyright © 2015, National Institutional Ranking Framework (NIRF), 2015 MHRD. All rights reserved.

	Minist	ry of Huma	an Resource rnment of	king Framew ce Developr India	nent		
HOME ABC	OUT NIRF	PARAMETERS	S DOCUME	ENTS RANKII	NG FEE	DBACK	
ONTACT REGISTRA	ATION						
	-						
	D	ata Capi	turing Sy	stem - C	OIIE You ar	e at Students	
Excel Import	Intake	Student Strength	Special Categories	University Exam	Public Exam	Higher Studies	
Faculty Summary		-		wears of UG/PG		, ,	dents
Faculty Details	_ UG		1	-			
		2014	4-15	2013-1	4	201	12-13
IPR/Research Funding	Male	0	×	0	*	0	
Students	Female	1061	×	1027	*	1049	
Facilities	Total	1061	\$	1027	÷	1049	
Physical Facilities	PG						
Upload		2014		2013-1			12-13
Declaration	Male	0	÷	0	÷	0	
	Female	90	\$	98		92	
	Total	90	\$	98	÷	92	
	PG-Integ	-					
	Male	0	4-15 😁	2013-1 0	4	0	12-13
	Female		×	0		0	
	Total	0	\$	0	-	0	
	 Ph.D						
	11.0.	2014	4-15	2013-1	4	201	12-13
	Male	0	i A i	0		0	
	Female	15	\$	0	-	0	
	Total	15	*	0		0	
	J						
				Save	Save a	& Next	Skip & Next

Copyright © 2015, National Institutional Ranking Framework (NIRF), 2015 MHRD. All rights reserved.

Supported Browsers 😂 🚳 🕬



Excel Import
Faculty Summary
Faculty Details
IPR/Research Funding
Students
Facilities
Physical Facilities

Upload Declaration

JG			•		sidered as	
	2014-15	5	2013-14			2012-13
Economically Backward	999		761	÷	1004	ł
Physically Challenged	4		2	÷	3	ł
Scheduled Tribe	0	\$	0	-	0	ł
Scheduled Caste	58	÷	54	*	42	ł
Other Backward Classes	0	*	0	-	0	ł
PG						
	2014-15	5	2013-14			2012-13
Economically Backward	73	٢	72	-	55	ł
Physically Challenged	0	٠	0	٠	0	ł
Scheduled Tribe	0	•	0	\$	0	ł
Scheduled Caste	17	•	26	-	37	ł
Other Backward Classes	0		0		0	ł
PG-Integrated —	2014-15	5	2013-14			2012-13
Economically Backward	0		0		0	10.12.10
Physically	0	*	0		0	
Challenged Scheduled Tribe	0		0	+	0	1
Scheduled	0	٠	0		0	
Caste Other Backward Classes	0		0	÷	0	ł
Ph.D						
	2014-15	5	2013-14			2012-13
Economically Backward	14	-	0	-	0	ł
Physically Challenged	0		0	٠	0	ł
Scheduled Tribe	0		0	-	0	ł
Scheduled Caste	1	*	0	-	0	ł
Other Backward Classes	0	-	0	•	0	ł

Home | About NIRF | Parameters | Documents | Feedback | Ranking | Contact

Copyright © 2015, National Institutional Ranking Framework (NIRF), 2015 MHRD. All rights reserved.

Supported Browsers 😂 🖲 🚱 🚱



Excel Import
Faculty Summary
Faculty Details
IPR/Research Funding
Students
Facilities
Physical Facilities
Upload
Declaration

UG									
[a] No. of		2014-15			2013-14			2012-13	
Students									
Admitted in									
first year as	397		*	374		×	358		÷
per the batch									
graduating in									
[C].									
[b] Lateral Entry	0		\$	0			0		
[c] No. of									
Students									
Graduating in	307		-	328		\$	303		
Minimum									
Time									
PG									
		2014-15			2013-14			2012-13	
[a] No. of									
Students									
Admitted in									
first year as	47		*	53		*	45		
per the batch									
graduating in									
[C].									
[b] Lateral Entry	0		+	0		\$	0		
[c] No. of Students									
Graduating in	44		-	50		\$	39		
Minimum									
Time									
PG-Integrated									
		2014-15			2013-14			2012-13	
[a] No. of									
Students									
Admitted in	_			_			-		
first year as	0		÷	0			0		
per the batch									
graduating in [c].									
[b] Lateral									
Entry as per	0		*	0		*	0		В
batch	-			-			_		_
[c]. No. of									
Students									
Graduating in	0		•	0		٠	0		
Minimum Time									
Ph.D		0044.45			0040.4.4			0040.40	
		2014-15			2013-14			2012-13	
[a] No. of Students									
Admitted in									
first year as	0		\$	0		\$	0		В
per the batch									
graduating in									
[C].									
[b] Lateral	0			0			0		H
Entry	-			-			-		
[o] No. of									
[c] No. of									
Ph.Ds Awarded in	0		-	0		÷	0		В

2 of 3

Copyright © 2015, National Institutional Ranking Framework (NIRF), 2015 MHRD. All rights reserved.

Supported Browsers 🥭 🍪 🔊 🕹



Excel Import
Faculty Summary
Faculty Details
IPR/Research Funding
Students
Facilities
Physical Facilities
Upload
Declaration

			ce in Public Examinatio	-		
No. of Success			0040.44			0040.40
UPSC	2014-15		2013-14	land.	•	2012-13
Examination	0	×	0	*	0	н
State Govt. Examination	3	\$	5	÷	3	В
GATE	0	•	0	•	0	E
NET	0	•	0	٠	0	
CAT	0	\$	0	\$	0	Е
SLET	1	-	1	\$	2	
SSC	0		0	•	0	E
Others	0	-	0	•	0	E

Examination Body	Select
Short Name of Examination Body	Short Name of Examination Body
Name of Exam	Name of Exam
Month	JAN
Year [for last 3 years]	Enter Exam Year in YYYY format
No. of Successful Students from your institutions	Enter Numbers Only

Save

		Exam Body	Examination	Exam Name	Exam Month	Exam Year	No of Students
Edit	Delete	State Examination Service Commission	T.R.B.	Teachers Recruitment Board	ОСТ	2013	4
Edit	Delete	State Examination Service Commission	TNPSC	Tamil Nadu Public Service Commission	DEC	2013	1
Edit	Delete	State Examination Service Commission	T.R.B.	Teachers Recruitment Board	AUG	2012	3
Edit	Delete	State Examination Service Commission	T.R.B.	Teachers Recruitment Board	JAN	2014	1

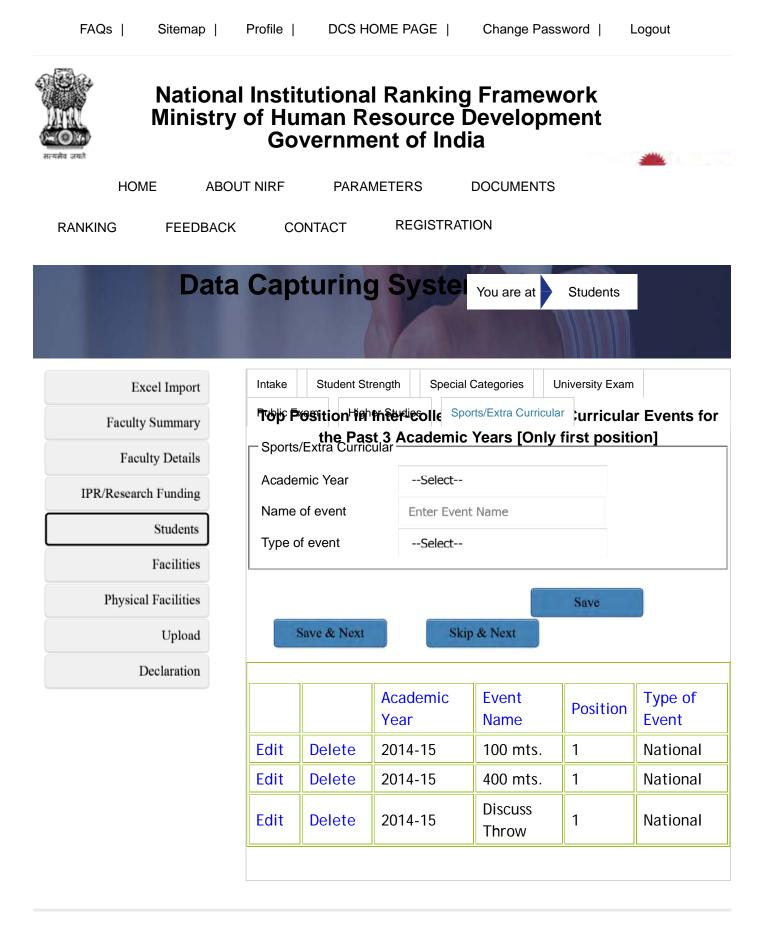
Home | About NIRF | Parameters | Documents | Feedback | Ranking | Contact

Copyright © 2015, National Institutional Ranking Framework (NIRF), 2015 MHRD. All rights reserved.

	FAC	Qs	Sitemap	Profile	DCS HON	ME PAGE	Chang	e Password	Logout
	National Ministry o	of Hu	man Re		Develo				
HOME ABO	OUT NIRF PAF	RAMETE	RS D	OCUMENTS	RANK	(ING F	EEDBAC	К	
CONTACT REGISTR	ATION								
	Data	a Ca	apturir	ng Sys	tem -	Colleg	You are	at Student	S
Excel Import	Intake Student	Strength	Special Ca	ategories U	niversity Exam	Public Exar	n Higl	her Studies Sp	oorts/Extra Curricular
Faculty Summary			Ν	o. of Stude	nts Opting	for Higher	Studies		
Faculty Details	Higher Studies -		2014-15			2013-14		20	)12-13
IPR/Research Funding	with	4	2014-13	*	6	2013-14	÷	4	÷
Students	Examination without	118		*	120		*	11	*
Facilities	Examination	115		•	120		•	11	×
Physical Facilities				1	Save	Sa	ve & Next	SI	kip & Next
Upload									
Declaration									

Copyright © 2015, National Institutional Ranking Framework (NIRF), 2015 MHRD. All rights reserved.

Supported Browsers 🥭 🛛 😂



Copyright © 2015, National Institutional Ranking Framework (NIRF), 2015 MHRD. All rights reserved.

	F/	AQs	Sitemap	Profile	DCS HOM	E PAGE	Change Password	Logout	
		/ of Hu	ıman R	I Rankin esource ent of Inc	Develo				
HOME	ABOUT NIRF	PARAMET	ERS	DOCUMENTS	RAN	IKING	FEEDBACK		
CONTACT REGIS	STRATION								
		_							
	Da	ata Ca	apturi	ng Sys	tem -	Colleg	You are at Faciliti	es	
Excel Import	Library Laborate	ories Sp	orts Facilities	Extra Curricu	lar Facilities	Other Details	5		
Faculty Summary			Annua	l Expenditur	e on Laboi	atories (Re	s. in lakhs)		
Faculty Details	Note: Rs. in lakhs u	ip to 2 decir	mal i.e. (Rs. ′	15.60.000 shou	ld be entered	as 15.60)			
IPR/Research Funding	Laboratories	·	×			,			
Students			2014-15		2	2013-14	2	012-13	
	On Creation/ Up-gradation &	36.16			22,56		16.81		
Facilities	Equipment								
Physical Facilities	On Maintenance &	0.42			0.00		0.00	0.00	
Upload	Safety								
Declaration						Danie	0 31-11	P. Mart	
				8	ive	Save	& Next Skip	9 & Next	

Copyright © 2015, National Institutional Ranking Framework (NIRF), 2015 MHRD. All rights reserved.

		FAQs	Sitemap	Profile	DCS HOME F	PAGE   Ch	ange Password	Logout
	Natio Minis	stry of H	luman F	al Ranki Resource nent of Ir	ng Framo e Develo ndia	ework pment		
HOME	ABOUT NIRF	PARA	METERS	DOCUMEN	ITS RAI	NKING		
FEEDBACK CO	NTACT	REGISTRATI	ON					
		Data (	Captur	ing Sy	stem -	Colle You	are at Facilities	
Excel Impor	t Library	Laboratories	Sports Facilitie	es Extra Cu	ricular Facilities	Other Details		
Faculty Summar	y		,	Annual Expe	enditure on S	ports Faciliti	es	
Faculty Detail	s Note: Rs. in	lakhs up to 2	decimal i.e. (R	s. 15,60,000 s	nould be entered	d as 15.60)		
IPR/Research Fundin	g Total Area	(in Sq. Mtrs.)						
Student		20220.00	2014-15	201	2013-	14		2-13
Facilitie	s Outdoor	28328.00			328.00		28328.00	
Physical Facilitie		525.00		523	5.00		525.00	
Uploa	d Annual Ex	penditure (Rs	s. In Lakhs) —					
Declaration	n .		2014-15		20	13-14	20	12-13
	Annual Expenditu	0.48			0.17		134.50	
					Save	Save &	Next	kip & Next

 $Copyright @ 2015, National Institutional Ranking Framework (NIRF), 2015 \, MHRD. \, All \, rights \, reserved.$ 

Supported Browsers 🥭 🚳 🔊 😻

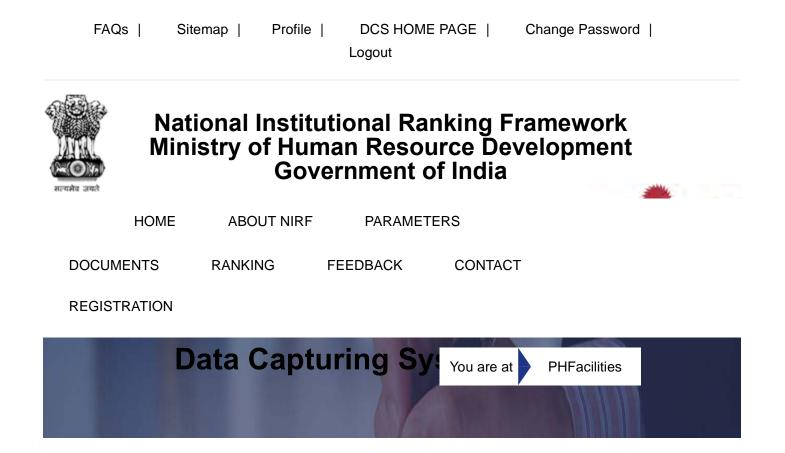
	F	AQs	Sitemap	Profile	DCS HOME P	AGE   C	hange Password	Logout
HURLE SER		r <mark>y of l</mark>		Resource	ng Frame e Develoj ndia			
HOME	ABOUT NIRF	PARA	METERS	DOCUMEN	ITS RAN	IKING		
FEEDBACK CON	TACT REG	GISTRATI	ON					
	D	ata (	Capturi	ing Sys	stem - (	Colle <sub>vo</sub>	u are at Facilitie:	6
Excel Import	Library Lab	oratories	Sports Facilitie	es Extra Cui	ricular Facilities	Other Details		
Faculty Summary			Annu	al Expendit	ure on Extra (	Curricular F	acilities	
Faculty Details	Note: Rs. in lak	ns up to 2	decimal i.e. (R	s. 15,60,000 sl	nould be entered	l as 15.60)		
IPR/Research Funding	Expenditure (	Rs. In Lak	hs)		2013	2 1 4	20	12-13
Students	Expenditure	1.99	2014-15	2	2013	5-14	4.09	12-13
Facilities								
Physical Facilities					Save	Save &	Next S	kip & Next
Upload								
Declaration								

 $Copyright @ 2015, National Institutional Ranking Framework (NIRF), 2015 \, MHRD. \, All \, rights \, reserved.$ 

Supported Browsers 🥭 🔊 💱

	FAQs   S	Sitemap   Pr	ofile   DCS HOI	ME PAGE   Chan	ge Password	Logout
A Contraction of the contraction	National Ins Ministry of F G	luman Re				
HOME	ABOUT NIRF PARA	METERS	DOCUMENTS	RANKING		
FEEDBACK CONT	TACT REGISTRATI	ON				
	Data C	apturin	g System	- Collí You ar	e at Facilities	
Excel Import	Library Laboratories	Sports Facilities	Extra Curricular Fac	cilities Other Details		
Faculty Summary			Other I	Details		
Faculty Details	Number of Women Mer	mbers of Eminend	ce as Institute Head o	r in the Governing Boa	rd of the Institute b	eing Ranked
IPR/Research Funding		2014-15		2013-14	20	12-13
Students	Number of Women 7		⇒ 7	*	7	×
Facilities	Members					
Physical Facilities			Save	Save &	Next	Skip & Next
Upload						
Declaration						

Copyright © 2015, National Institutional Ranking Framework (NIRF), 2015 MHRD. All rights reserved.



Excel Import	Facilities for Physically Challenged Students
Faculty Summary	Facilities for Physically Challenged Students
Faculty Details	1. Do your buildings have ramps?
IPR/Research Funding	<ul> <li>No</li> <li>Less than or</li> <li>More than</li> <li>ramps</li> <li>equal to 50%</li> <li>50%</li> </ul>
Students	2. Do your buildings have lifts?
Facilities	<ul> <li>No lift</li> <li>Less than or</li> <li>More than have more than 3</li> </ul>
Physical Facilities	floors
Upload	3. Do you have provision for walking aids including wheel
Declaration	chairs and transportation from one building to another for
	handicapped students?
	Yes No
	4. Do your buildings have specially designed toilets for handicapped students?
	<ul> <li>No</li> <li>In less than or such equal to 50%</li> <li>In more than 50% buildings</li> </ul>
	5. Do you have braille lab/special lab for blind/handicapped students?
	Yes No
	<ul> <li>6. Do you have special facilities for blind students (such as text to audio convertor, screen magnification software, special provision for examination?</li> <li>Yes No</li> </ul>
	Save & Next Skip & Next

Copyright © 2015, National Institutional Ranking Framework (NIRF), 2015 MHRD. All rights reserved.